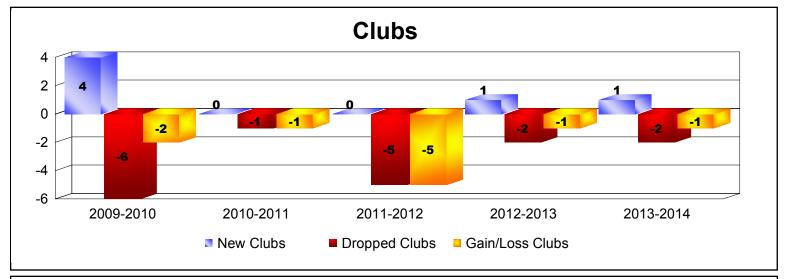
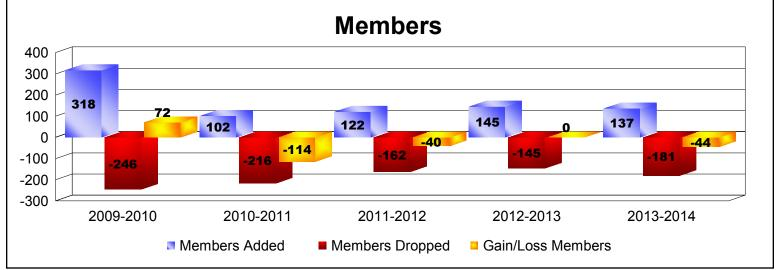
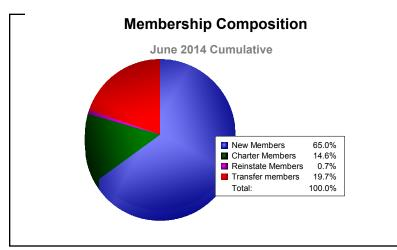
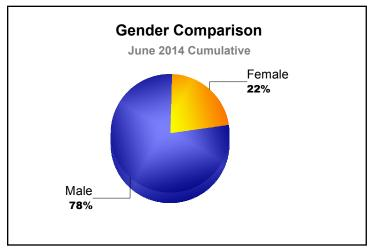
District 103IE As of June 2014 Cumulative

Year	New Clubs	Dropped Clubs	Gain/ Loss Clubs	New Members	Charter Members	Reinstate Members	Transfer Members	Total Member Added	Total Members Dropped	Gain/ Loss Members
2009-2010	4	-6	-2	149	91	24	54	318	-246	72
2010-2011	0	-1	-1	86	0	1	15	102	-216	-114
2011-2012	0	-5	-5	90	0	5	27	122	-162	-40
2012-2013	1	-2	-1	95	20	4	26	145	-145	0
2013-2014	1	-2	-1	89	20	1	27	137	-181	-44
Average	1	-3	-2	102	26	7	30	165	-190	-25









MBR0065 Page 1 of 1 9/2/2014 12:29:28PM